



Managed EX approved Ethernet Switch

1110-F2G FX



- · IECEx. International EX standard
- Atex 94/9/FC. FU directive
- Class 1 Div 2, approval for US and Canada

III Compact Industrial Ethernet switch design

- Flexible SFP transceiver design
- Advanced WeOS Laver 2 functionality
- Low power consumption

Ⅲ Robust for long service life

- 630,000 hours MTBF to MIL-HDBK-217K
- -40 to +70°C (-40 to +158°F) with no moving parts
- · Industrial EMC, shock and vibration testing

III Unique future proof industrial networking solutions

- 20 ms network ring recovery time
- Fast reconnect for multicast protocols
- · Easy to use













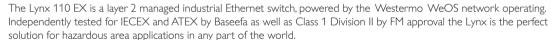




EN 50121-4

IEC 60079-0 IEC 60079-28

IEC 60079-15



Lynx is the most compact and has the lowest power requirements in this class of switch. Lynx has 8 10/100 Mbit/s ports in addition to 2 ports which can be fitted with Gbit or 100 Mbit SFP transceivers.

Only industrial grade components are used which gives the Lynx an MTBF of 630,000 hours and ensures a long service life. A wide operating temperature range -40 to +70°C (-40 to +158°F) can be achieved with no moving parts or cooling holes in the case. Lynx has been tested both by Westermo and external test houses to meet many EMC, isolation, vibration and shock standards, all to the highest levels suitable for heavy industrial environments and rail trackside application.

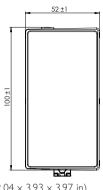
WeOS has been developed by Westermo to allow us to offer cross platform and future proof solutions. WeOS can deliver 20 ms ring recovery performance even for networks with video or EtherNet/IP traffic. For EX approved transceivers and more WeOS functionality please see the transceiver and WeOS datasheets.

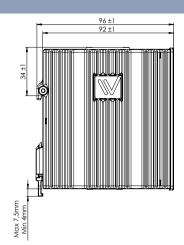
Ordering Information		
Art.no	Description	
3643-5100	L110-F2G EX, Managed EX approved Device Server Switch	
1211-2027	CLI Cable (Console) (Accessories)	



Specifications L110-F2G EX

Dimensional drawing





Dimension W x H x D $52 \times 100 \times 101 \text{ mm} (2.04 \times 3.93 \times 3.97 \text{ in})$

Power	
Operating voltage	19 to 60 VDC
Rated current	240 mA @ 24 VDC
	120 mA @ 48 VDC

Interfaces	
Ethernet TX	8 x RJ-45, 10 Mbit/s, 100 Mbit/s,
Ethernet SFP pluggable connections (FX or TX)	2 x 100 Mbit/s or 1000 Mbit/s transceivers supported
Digital I/O	1 x 4-position detachable screw terminal
Console	$1 \times 1 \times 2.5$ mm jack, use Westermo cable 1211-2027

Temperature	
Operating	-40 to +70°C (-40 to +158°F)
Storage & Transport	−50 to +85°C (−58 to +185°F)

Agency appr	Agency approvals and standards compliance		
EMC	EN 61000-6-1, Immunity residential environments		
	EN 61000-6-2, Immunity industrial environments		
	EN 61000-6-4, Emission industrial environments		
	EN 55022 +A1, Emission IT equipment		
	EN 55024, Immunity IT equipment		
	FCC part 15 Class A		
	EN 50121-4, Railway signalling and telecommunications apparatus		
	IEC 62236-4, Railway signalling and telecommunications apparatus		
Safety	UL/IEC/EN 60950-1, IT equipment		
Marine	DNV Standard for Certification no. 2.4		
IECEx	Explosive atmosphere		
	IEC 60079-0, General requirements		
	IEC 60079-15, Equipment protected by type of protection "n"		
	IEC 60079-28, Protection of equipment and transmission systems using optical radiation		
ATEX	Explosive atmosphere		
	EN 60079-0, General requirements		
	EN 60079-15, Equipment protected by type of protection "n" EN 60079-28, Protection of equipment and transmission systems using optical radiation		
Class1 Div 2	FM Approval		
CIGSST DIV Z	1117 φριοναί		

